Vital to the education of an industrial designer or a graphic designer is the ability to make an informed, deliberate and appropriate visual decision. Students in their first semester of study in the School of Design are required to take DES 120 2D Form Studio in which they are guided through a series of exercises intended to sensitize their eyes to know what to do with the most simple and basic design elements.

During the course of the semester, approximately three class periods were devoted to work on each phase of the exercises, one building upon the experiences and discoveries of the previous one. The obvious simplicity inherent in these projects establishes the foundation for decisions the students will make during their entire careers as professional designers. University of Illinois at Chicago College of Architecture, Design, and the Arts School of Design

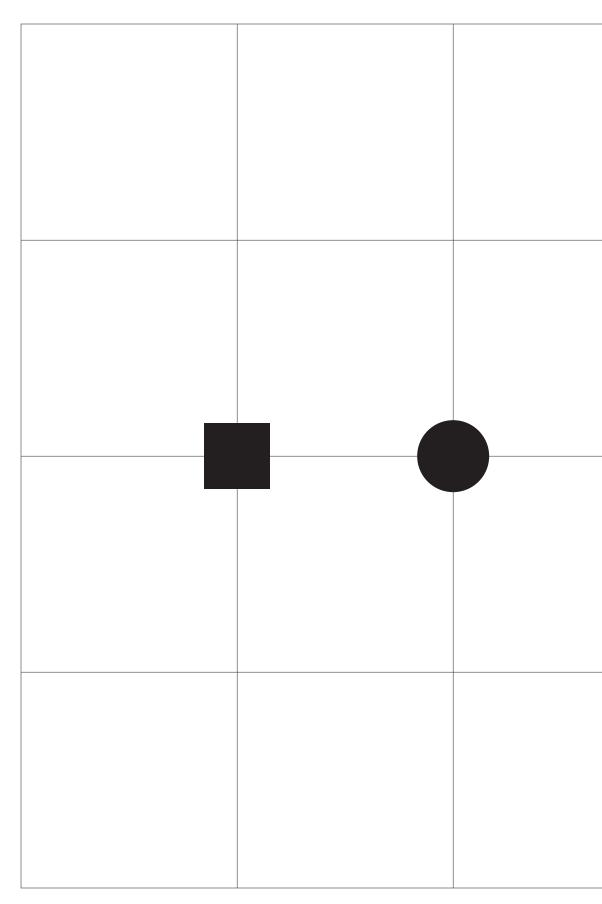
Fall 2018

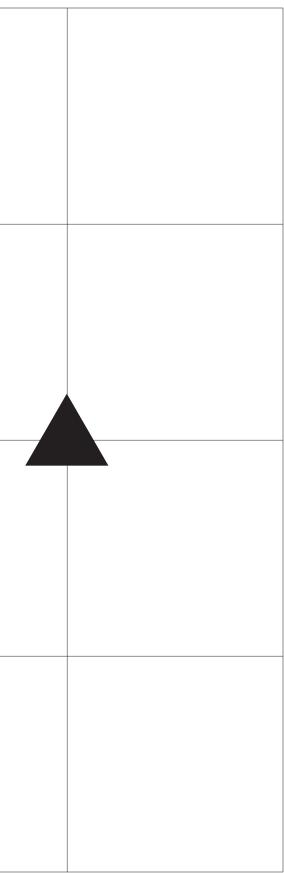
**DES 120** 2D Form Studio

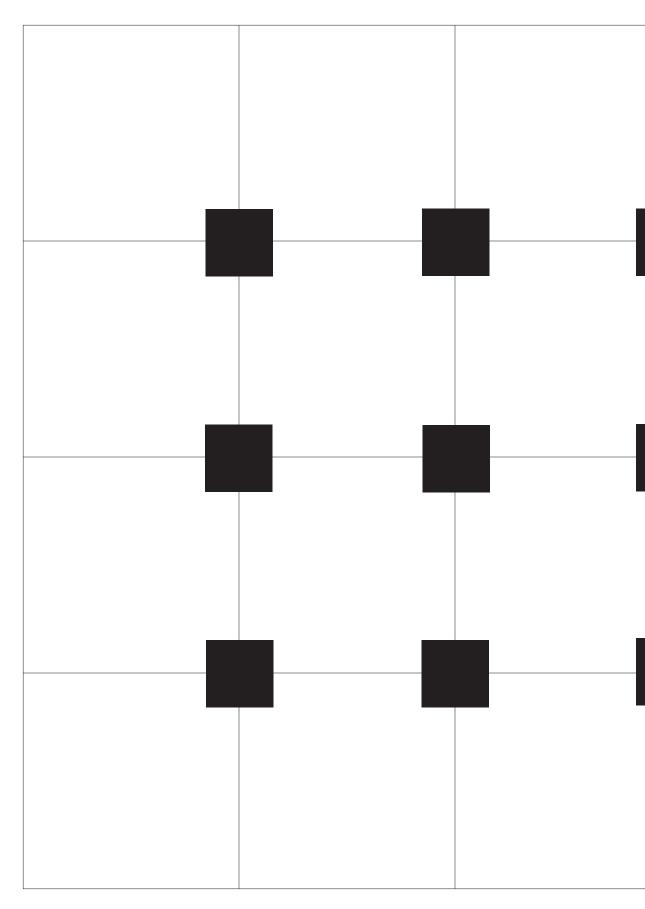
Framework: A square, circle and an equilateral triangle are drawn to be "visually" the same size. A simple grid is then created to serve as an initial guide for positioning compositional elements. Finally, the shapes are positioned at the intersection of the vertical and horizontal grid lines.

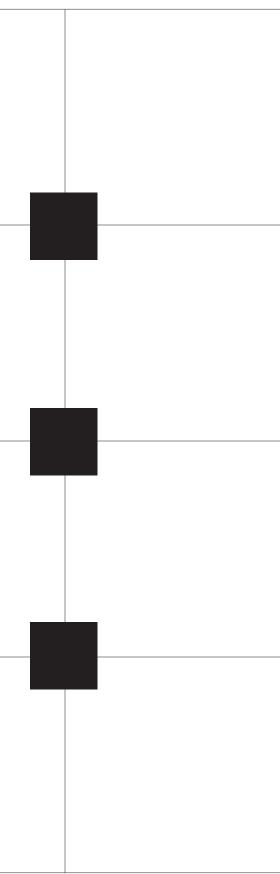
- <sup>1</sup> Gradation: The field of compositional elements is manipulated to create a simple gradation.
- <sup>2</sup> Abstract: Two different strategies are employed to further manipulate the compositional elements from the previous exercise. A) The elements are moved vertically and horizontally along the grid lines. B) The grid lines are removed and the elements are strategically positioned.
- <sup>3</sup> Text: Typography as a design element is introduced by applying given words to the grid lines. For part B, the grid lines are removed, allowing for greater type exploration.
- <sup>4</sup> Enlarge and crop: To create and evaluate negative or background space, the compositional elements are enlarged and carefully cropped within the square format.
- <sup>5</sup> Posters: Three compositions from the previous exercise are chosen and treated as a poster by applying type for an art tour.
- <sup>6</sup> Type and form: Extra bold sans-serif letters are positioned to block out compositional elements and reveal new shapes and inter-relationships.
- <sup>7</sup> Book covers: Applying words to the previous compositions that become covers for a series of books. The words must be in the exact same position on each composition.
- <sup>8</sup> Color: Students are to select three different colors from a given palette, assigning one to each book cover from the previous exercise. For each chosen color, students must expand it through shading and tinting, then apply it to the foreground, background and text.

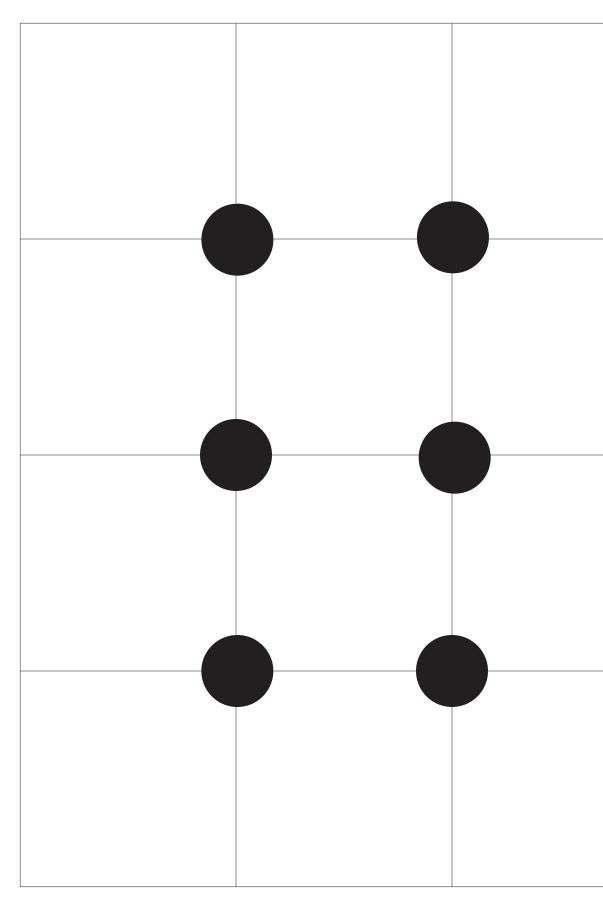
Framework




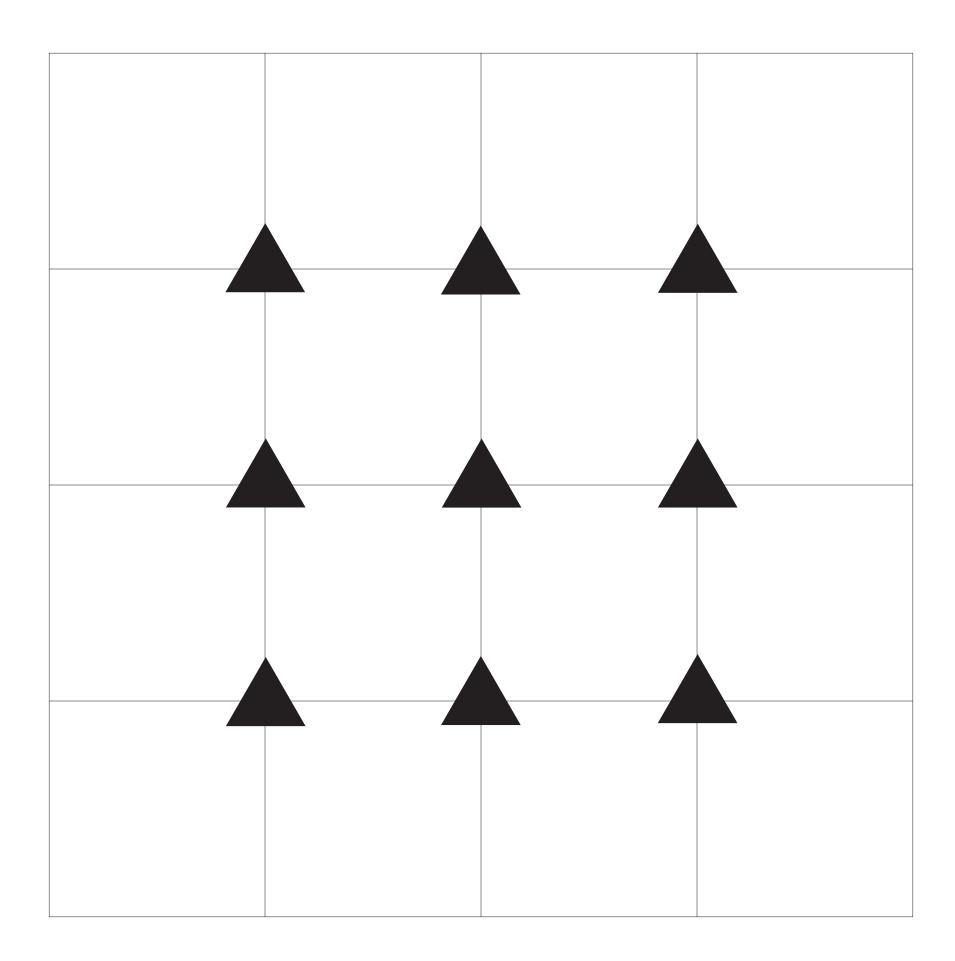

















1 Gradation














2 Abstract / A













2A







2A





2A


2 Random / B



















2B

3 Text / A

В

Chicago Public Art Tours	
CTA Pink Line	Harold Washington Goldblatt's Building CTA Pink Line Library Center
Goldblatt's Building	Spring 2019 9–11am
Harold Washington Spring 2019 Library Center 9-11am	Chicago Public Art Tours
Cricago Public Art Tours Spring 2019 9–11am	Chicago Public Art Tours
	Spring 2019 9–11am
CTA Pink Line	CTA Pink Line
Goldblatt's Building	Goldblatt's Building
Harold Washington Library Center	Harold Washington Library Center

[			
Chicago Public Art Tours	Harold Washington Library Center CTA Pink Line Goldblatt's Building <sup>Sørig 2019</sup> 9-11em		
Chicago Public Art Tours			
CTA Pink Line			
Goldblatt's Building			
	Harold Washington Library Center		

Spring 2019 9–11am Spring 2019

# **Chicago Public Art Tours**

Harold Washington Library Center

**CTA Pink Line** 

9–11am

**Goldblatt's Building** 



## Harold Washington Library Center


# Goldblatt's Building

**Chicago Public Art Tours** 


Spring 2019 9–11am

# **CTA Pink Line**

4 Enlarge and crop




















5 Posters





Spring 2019 Chicago Public Public Act Tours Market Building 1 Arrit Cidalatt's Building 2 Arrit Cidalatt's Cidalatt's Cidalatt's Cidalatt's Cidalatt's Cidalatt's Cidalatt's Cidalatt's **Chicago Public Art Tours** 

## Harold Washington Library Center 27 April

## Goldblatt's Building 4 May

CTA Pink Line

5



To register and learn more, go to chi-art-tours.org

Spring 2019

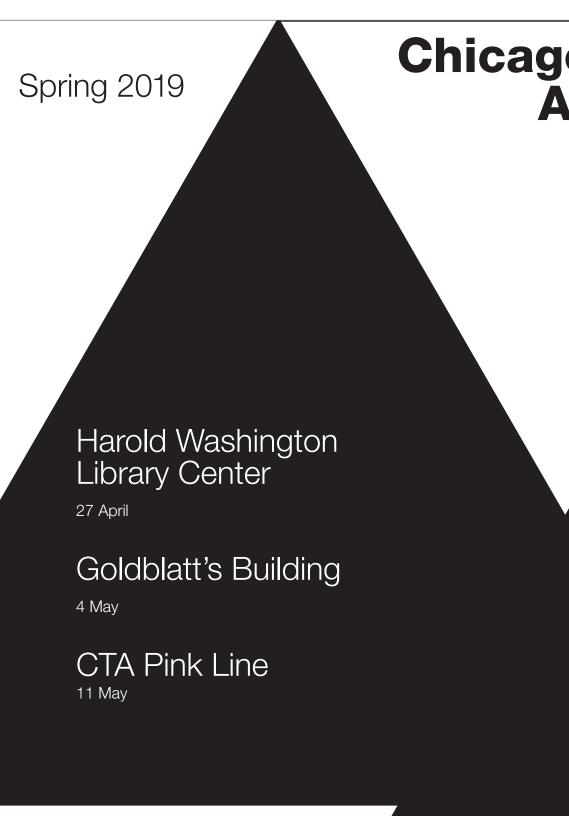
# **Chicago Public Art Tours**

Harold Washington Library Center 27 April

Goldblatt's Building 4 May


CTA Pink Line 11 May







# Chicago Public Art Tours

To register and learn more, go to chi-art-tours.org 6 Type and form












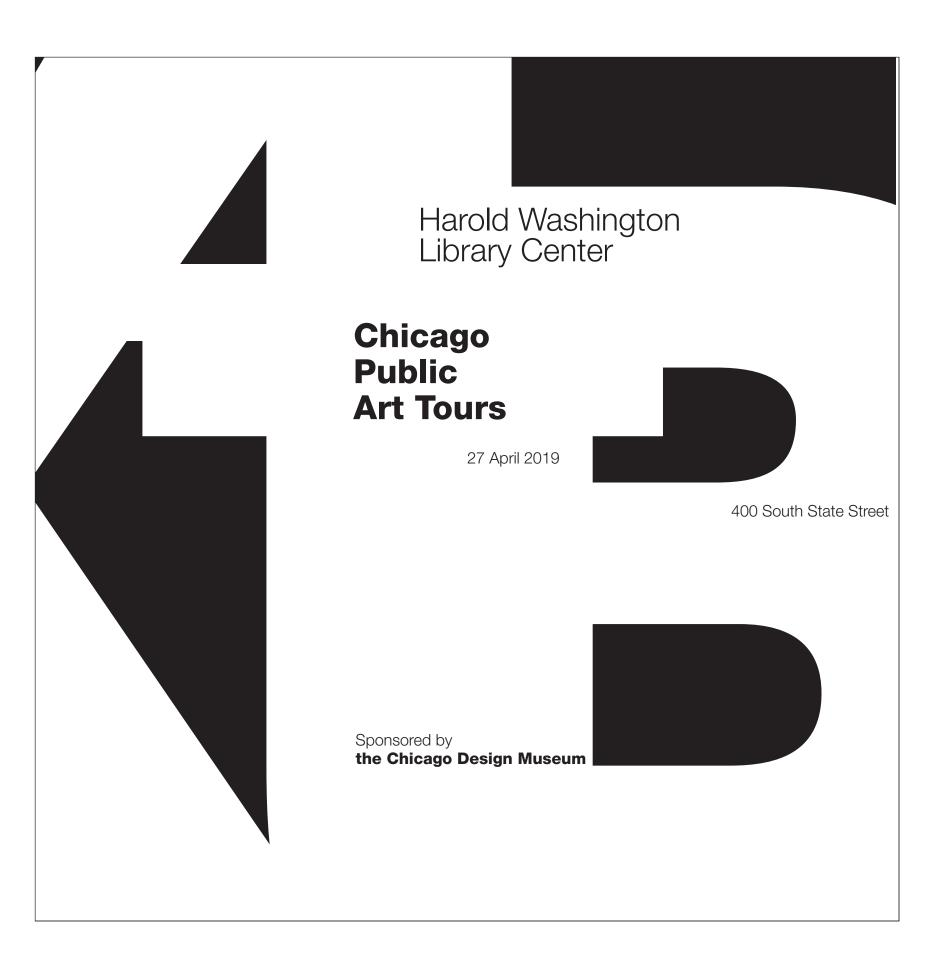


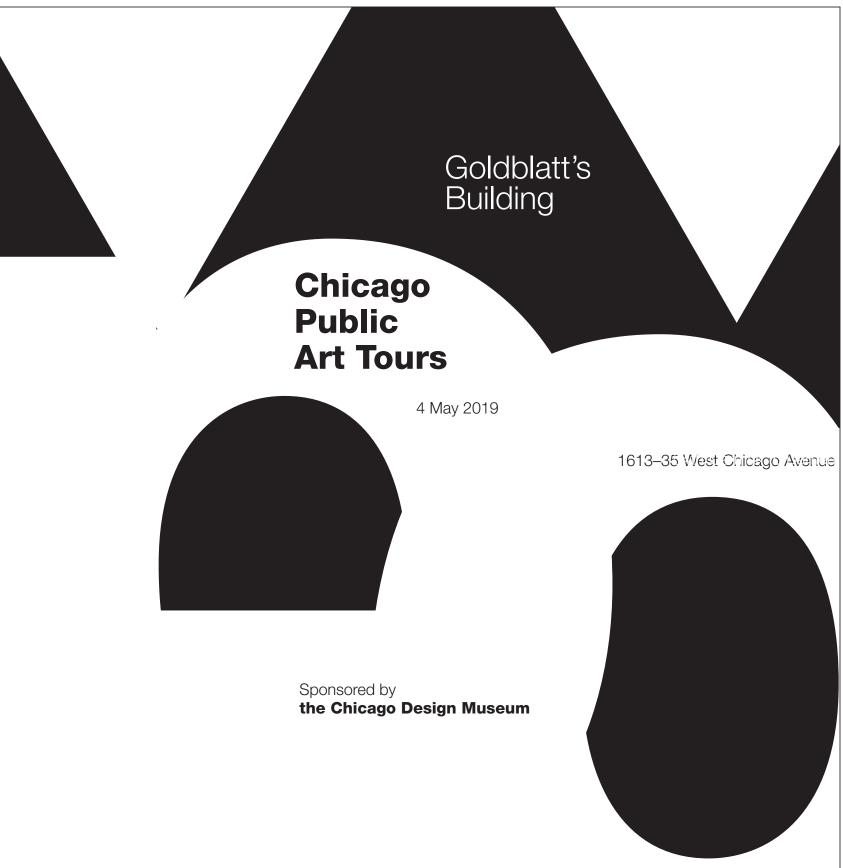
7 Book covers














8 Color

